

Part Number: XZVG64W-9

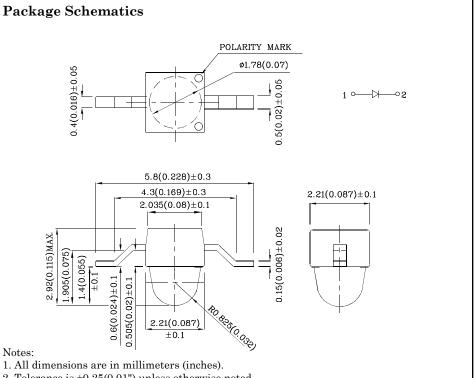
SUBMINIATURE SOLID STATE LAMP

Features

- Ideal for indication light on hand held products
- Long life and robust package
- Variety of lens types and color choices available
- ullet Package :1000pcs / reel
- Moisture sensitivity level : level 3
- RoHS compliant







- 2. Tolerance is $\pm 0.25(0.01")$ unless otherwise noted.
- 3. Specifications are subject to change without notice.

Absolute Maximum Ratings (T _A =25°C)		VG (AlGaInP)	Unit	
Reverse Voltage	V_{R}	5	V	
Forward Current	I_{F}	30	mA	
Forward Current (Peak) 1/10 Duty Cycle 0.1ms Pulse Width	i_{FS}	150	mA	
Power Dissipation	P_{D}	75	mW	
Operating Temperature	T_{A}	-40 ~ +85	°C	
Storage Temperature	Tstg	-40 ~ +85		

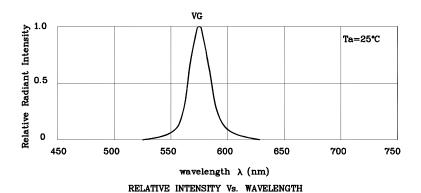
Operating Characteristics (T _A =25°C)		VG (AlGaInP)	Unit
Forward Voltage (Typ.) (I _F =20mA)	V_{F}	2.1	V
Forward Voltage (Max.) (I _F =20mA)	V_{F}	2.5	V
Reverse Current (Max.) $(V_R=5V)$	I_R	10	uA
Wavelength of Peak Emission (Typ.) $(I_F=20 \text{mA})$	λΡ	574	nm
Wavelength of Dominant Emission (Typ.) $(I_F=20 \text{mA})$	λD	570	nm
Spectral Line Full Width At Half-Maximum (Typ.) (I _F =20mA)	$\triangle \lambda$	20	nm
Capacitance (Typ.) (V _F =0V, f=1MHz)	С	15	pF

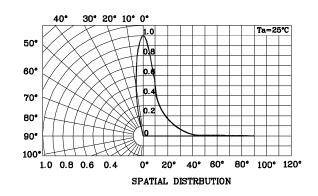
Part Number	Emitting Color	Emitting Material	Lens-color	$\begin{array}{c} \text{Luminous} \\ \text{Intensity} \\ \text{(I}_{\text{F}}\text{=}20\text{mA}) \\ \text{mcd} \end{array}$		Wavelength nm λP	Viewing Angle 20 1/2
				min.	typ.		
XZVG64W-9	Green	AlGaInP	Water Clear	400	597	574	20°

Jan 25,2011 XDSA7817 V3 Layout: Maggie L.

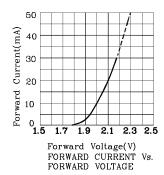


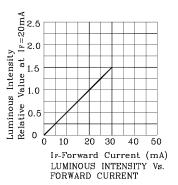


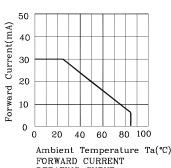


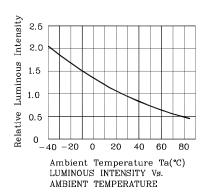


❖ VG



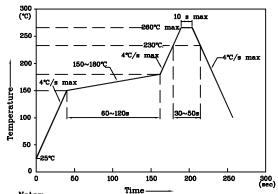






LED is recommended for reflow soldering and soldering profile is shown below.

Reflow Soldering Profile for SMD Products (Pb-Free Components)

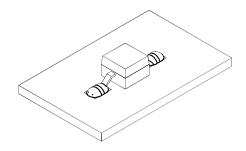


- notes:
 1. Maximum soldering temperature should not exceed 260°C
- 2. Recommended reflow temperature: 145°C-260°C
- 3. Do not put stress to the epoxy resin during high temperatures conditions

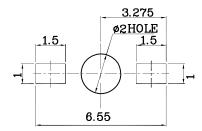




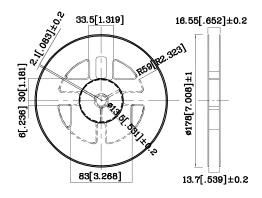
❖ The device has a single mounting surface. The device must be mounted according to the specifications.



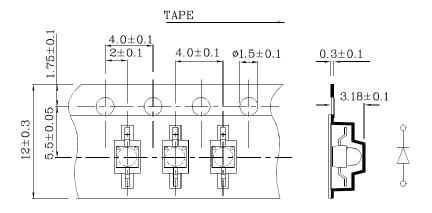
♦ Recommended Soldering Pattern (Units: mm; Tolerance: ± 0.1)



❖ Reel Dimension



❖ Tape Specification (Units:mm)



Remarks:

If special sorting is required (e.g. binning based on forward voltage, Luminous intensity / luminous flux, or wavelength), the typical accuracy of the sorting process is as follows:

- 1. Wavelength: +/-1nm
- 2. Luminous intensity / luminous flux: +/-15%
- 3. Forward Voltage: +/-0.1V

Note: Accuracy may depend on the sorting parameters.

XDSA7817 V3 Layout: Maggie L.





PACKING & LABEL SPECIFICATIONS

