

#### **Features**

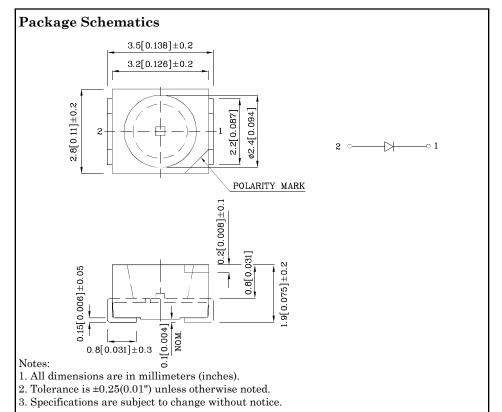
• Ideal for indication light on hand held products

www.SunLEDusa.com

- Long life and robust package
- Variety of lens types and color choices available
- Standard Package: 2000pcs/ Reel
- MSL (Moisture Sensitivity Level): 3
- RoHS compliant







Absolute Maximum Ratings (T <sub>A</sub> =25°C)	UY (GaAsP/ GaP)	Unit		
Reverse Voltage	$V_{R}$	5	V	
Forward Current	$I_{\mathrm{F}}$	30	mA	
Forward Current (Peak) 1/10 Duty Cycle 0.1ms Pulse Width	ifs	140	mA	
Power Dissipation	$P_D$	75	mW	
Operating Temperature	$T_{A}$	-40 ~ +85	°C	
Storage Temperature	Tstg	-40 ~ +85		

Operating Characteristics (T <sub>A</sub> =25°C)		UY (GaAsP/ GaP)	Unit
Forward Voltage (Typ.) ( $I_F$ =20mA)	$V_{\mathrm{F}}$	2.1	V
Forward Voltage (Max.) (I <sub>F</sub> =20mA)	$V_{\mathrm{F}}$	2.5	V
Reverse Current (Max.) $(V_R=5V)$	$I_{R}$	10	uA
Wavelength of Peak Emission CIE127-2007* (Typ.) $(I_F=20\text{mA})$	λР	590*	nm
Wavelength of Dominant Emission CIE127-2007* (Typ.) (I <sub>F</sub> =20mA)	λD	588*	nm
Spectral Line Full Width At Half-Maximum (Typ.) $(I_F=20\text{mA})$	Δλ	35	nm
Capacitance (Typ.) $(V_F=0V, f=1MHz)$	С	20	pF

Part Number	Emitting Color	Emitting Material	Lens-color	Luminous Intensity CIE127-2007* (I <sub>F</sub> =20mA) mcd	Wavelength CIE127-2007* nm λΡ	Viewing Angle 20 1/2
		_		min. typ.		

				min.	typ.		
XZUY45S	Yellow	GaAsP/GaP	Water Clear	8*	15*	590*	120°

 $<sup>*</sup>Luminous\ intensity\ value\ and\ wavelength\ are\ in\ accordance\ with\ CIE127-2007\ standards.$ 

Sep 19,2012 XDSB4872 V3-Z Layout: Maggie L.

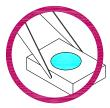


### **Handling Precautions**

Compare to epoxy encapsulant that is hard and brittle, silicone is softer and flexible. Although its characteristic significantly reduces thermal stress, it is more susceptible to damage by external mechanical force. As a result, special handling precautions need to be observed during assembly using silicone encapsulated

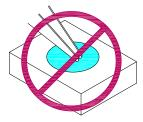
LED products. Failure to comply might lead to damage and premature failure of the LED.

1. Handle the component along the side surfaces by using forceps or appropriate tools.



2. Do not directly touch or handle the silicone lens surface. It may damage the internal circuitry.

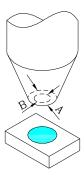




3. Do not stack together assembled PCBs containing exposed LEDs. Impact may scratch the silicone lens or damage the internal circuitry.



- 4.1. The inner diameter of the SMD pickup nozzle should not exceed the size of the LED to prevent air leaks.
- 4.2. A pliable material is suggested for the nozzle tip to avoid scratching or damaging the LED surface during pickup.
- 4.3. The dimensions of the component must be accurately programmed in the pick-and-place machine to insure precise pickup and avoid damage during production.

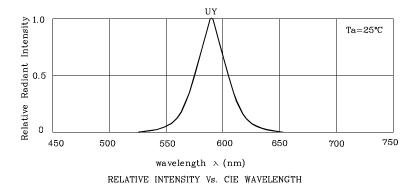


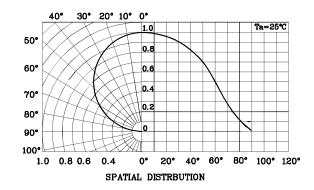
5. As silicone encapsulation is permeable to gases, some corrosive substances such as H<sub>2</sub>S might corrode silver plating of leadframe. Special care should be taken if an LED with silicone encapsulation is to be used near such substances.

Sep 19,2012 XDSB4872 V3-Z Layout: Maggie L.

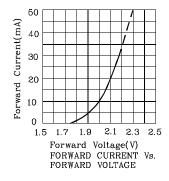


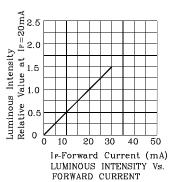


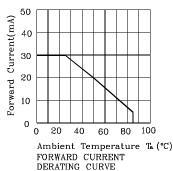


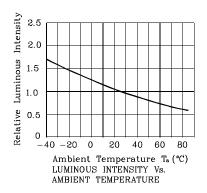


## **&** UY



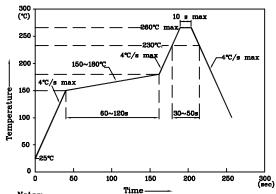






# LED is recommended for reflow soldering and soldering profile is shown below.

## Reflow Soldering Profile for SMD Products (Pb-Free Components)



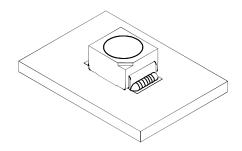
- 1. Maximum soldering temperature should not exceed 260°C
- 2. Recommended reflow temperature: 145°C-260°C
- 3. Do not put stress to the epoxy resin during high temperatures conditions



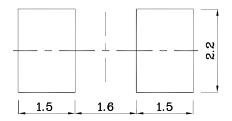


## ❖ The device has a single mounting surface. The device must be mounted according to the specifications.

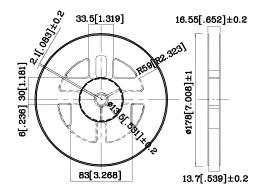
www.SunLEDusa.com



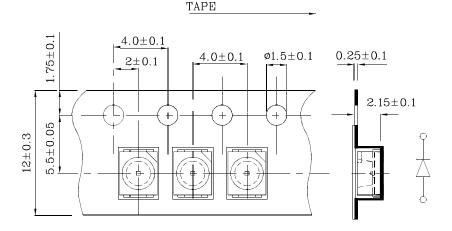
# ❖ Recommended Soldering Pattern (Units: mm; Tolerance: $\pm 0.1$ )



## \* Reel Dimension



## **❖** Tape Specification (Units:mm)



#### Remarks:

If special sorting is required (e.g. binning based on forward voltage, Luminous intensity / luminous flux, or wavelength), the typical accuracy of the sorting process is as follows:

- 1. Wavelength: +/-1nm
- 2. Luminous intensity / luminous flux: +/-15%
- 3. Forward Voltage: +/-0.1V

Note: Accuracy may depend on the sorting parameters.

Sep 19,2012

XDSB4872 V3-Z Layout: Maggie L.





## PACKING & LABEL SPECIFICATIONS

