

# Part Number: XZMYK88WT

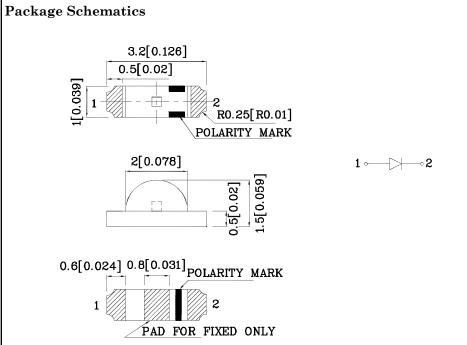
 $3.2\mathrm{x}1.0\mathrm{mm}$  RIGHT ANGLE SMD CHIP LED LAMP

### **Features**

- $\bullet$  Ideal for indication light on hand held products
- Long life and robust package
- Variety of lens types and color choices available
- ullet Package : 2000pcs / reel
- Moisture sensitivity level : level 3
- RoHS compliant







### Notes:

- 1. All dimensions are in millimeters (inches).
- 2. Tolerance is  $\pm 0.1(0.004")$  unless otherwise noted.
- 3. Specifications are subject to change without notice.

Absolute Maximum Ratings (T <sub>A</sub> =25°C)		MYK (AlGaInP)	Unit	
Reverse Voltage	$V_{\rm R}$	5	V	
Forward Current	$I_{\mathrm{F}}$	30	mA	
Forward Current (Peak) 1/10 Duty Cycle 0.1ms Pulse Width	ifs	175	mA	
Power Dissipation	$P_{D}$	75	mW	
Operating Temperature	$T_{\rm A}$	-40 ~ +85	°C	
Storage Temperature	Tstg	-40 ~ +85		

Operating Characteristics (T <sub>A</sub> =25°C)		MYK (AlGaInP)	Unit
Forward Voltage (Typ.) (I <sub>F</sub> =20mA)	$V_{\mathrm{F}}$	2	V
Forward Voltage (Max.) (I <sub>F</sub> =20mA)	$V_{\mathrm{F}}$	2.5	V
Reverse Current (Max.) (V <sub>R</sub> =5V)	$I_R$	10	uA
Wavelength of Peak Emission (Typ.) (I <sub>F</sub> =20mA)	λΡ	590	nm
Wavelength of Dominant Emission (Typ.) (I <sub>F</sub> =20mA)	λD	590	nm
Spectral Line Full Width At Half-Maximum (Typ.) (I <sub>F</sub> =20mA)	$\triangle \lambda$	20	nm
Capacitance (Typ.) (V <sub>F</sub> =0V, f=1MHz)	С	20	pF

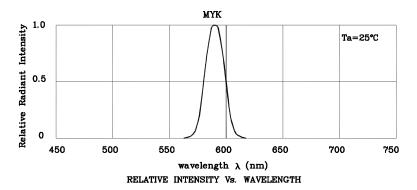
Part Number	Emitting Color	Emitting Material	Lens-color	Luminous Intensity (I <sub>F</sub> =20mA) mcd		Wavelength nm λP	Viewing Angle 20 1/2
				min.	typ.		
XZMYK88WT	Yellow	AlGaInP	Water Clear	80	148	590	120°

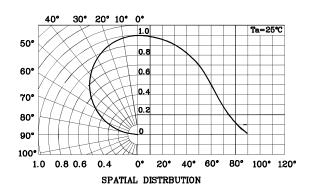
Mar 23,2011 XDSB5702 V1 Layout: Maggie L.

# Part Number: XZMYK88WT

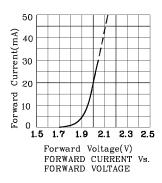
 $3.2\mathrm{x}1.0\mathrm{mm}$  RIGHT ANGLE SMD CHIP LED LAMP

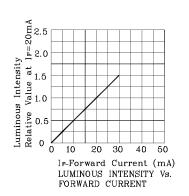


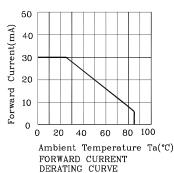


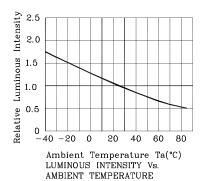


## **❖** MYK



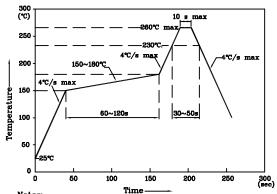






# LED is recommended for reflow soldering and soldering profile is shown below.

Reflow Soldering Profile for SMD Products (Pb-Free Components)



- 1. Maximum soldering temperature should not exceed 260°C
- 2. Recommended reflow temperature: 145°C-260°C
- 3. Do not put stress to the epoxy resin during high temperatures conditions

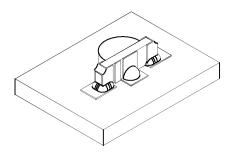
Mar 23,2011

Part Number: XZMYK88WT

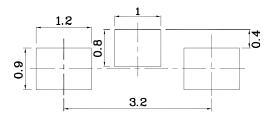
 $3.2\mathrm{x}1.0\mathrm{mm}$  RIGHT ANGLE SMD CHIP LED

LAMP

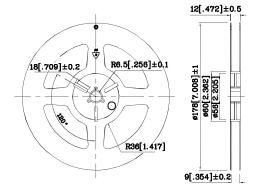
❖ The device has a single mounting surface. The device must be mounted according to the specifications.



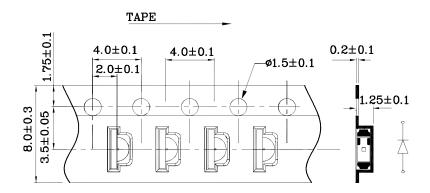
**❖** Recommended Soldering Pattern (Units: mm; Tolerance: ± 0.1)



# **❖** Reel Dimension



# **❖** Tape Specification (Units:mm)



### Remarks:

If special sorting is required (e.g. binning based on forward voltage, Luminous intensity / luminous flux, or wavelength), the typical accuracy of the sorting process is as follows:

- 1. Wavelength: +/-1nm
- 2. Luminous intensity / luminous flux: +/-15%
- 3. Forward Voltage: +/-0.1V

Note: Accuracy may depend on the sorting parameters.

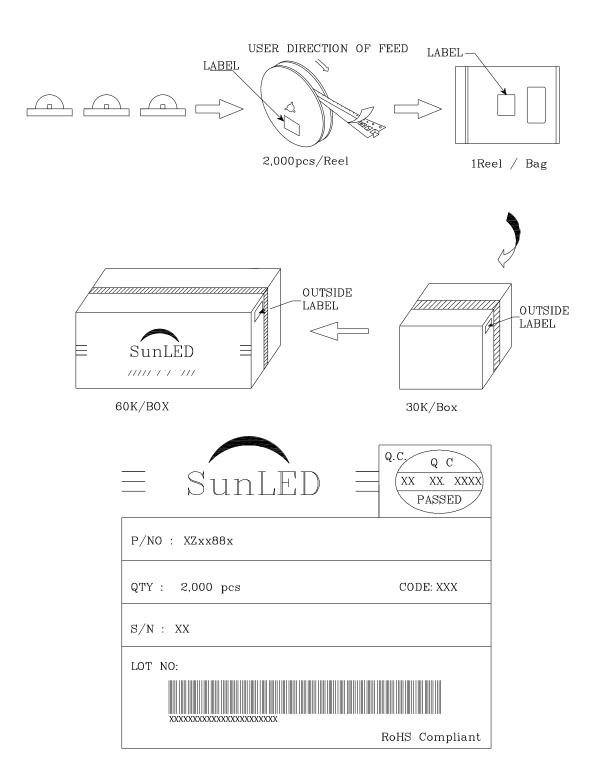
Mar 23,2011

XDSB5702 V1 Layout: Maggie L.



 $3.2\mathrm{x}1.0\mathrm{mm}$  RIGHT ANGLE SMD CHIP LED LAMP

## PACKING & LABEL SPECIFICATIONS



Mar 23,2011