

Part Number: XZMYK64W-8

SUBMINIATURE SOLID STATE LAMP

Features

 \bullet Ideal for indication light on hand held products

• Long life and robust package

• Variety of lens types and color choices available

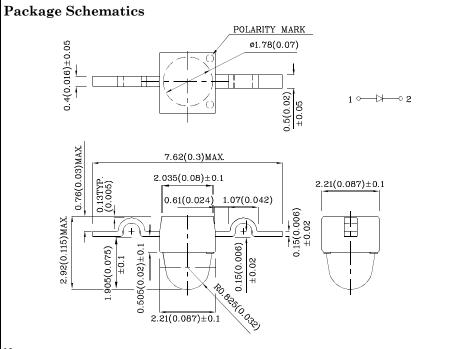
ullet Package :1000pcs / reel

• Moisture sensitivity level : level 3

• RoHS compliant







Notes:

- 1. All dimensions are in millimeters (inches).
- 2. Tolerance is $\pm 0.25(0.01")$ unless otherwise noted.
- 3. Specifications are subject to change without notice.

Absolute Maximum Ratings (T _A =25°C)		MYK (AlGaInP)	Unit	
Reverse Voltage	$V_{\rm R}$	5	V	
Forward Current	I_{F}	30	mA	
Forward Current (Peak) 1/10 Duty Cycle 0.1ms Pulse Width	ifs	175	mA	
Power Dissipation	P_{D}	75	mW	
Operating Temperature	$T_{\rm A}$	-40 ~ +85	°C	
Storage Temperature	Tstg	-40 ~ +85		

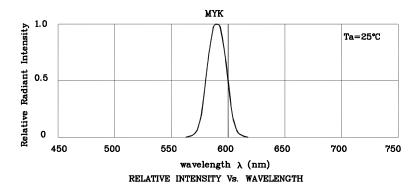
Operating Characteristics (T _A =25°C)		MYK (AlGaInP)	Unit
Forward Voltage (Typ.) (I _F =20mA)	V_{F}	2	V
Forward Voltage (Max.) (I _F =20mA)	V_{F}	2.5	V
Reverse Current (Max.) (V _R =5V)	I_R	10	uA
Wavelength of Peak Emission (Typ.) (I _F =20mA)	λΡ	590	nm
Wavelength of Dominant Emission (Typ.) (I _F =20mA)	λD	590	nm
Spectral Line Full Width At Half-Maximum (Typ.) (I _F =20mA)	$\triangle \lambda$	20	nm
Capacitance (Typ.) (V _F =0V, f=1MHz)	С	20	pF

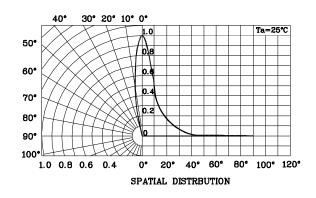
Part Number	Emitting Color	Emitting Material	Lens-color	$\begin{array}{c} \text{Luminous} \\ \text{Intensity} \\ \text{(I_F=20mA)} \\ \text{mcd} \end{array}$		Wavelength nm λΡ	Viewing Angle 20 1/2
				min.	typ.		
XZMYK64W-8	Yellow	AlGaInP	Water Clear	1400	2290	590	20°

Jan 22,2011 XDSA6477 V8 Layout: Maggie L.

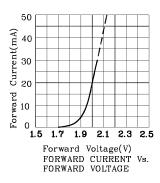


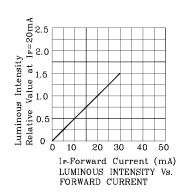


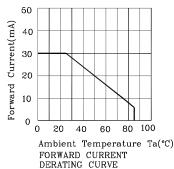


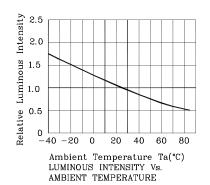


❖ MYK



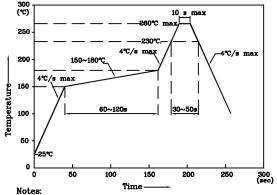






LED is recommended for reflow soldering and soldering profile is shown below.

Reflow Soldering Profile for SMD Products (Pb-Free Components)

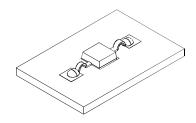


- 1. Maximum soldering temperature should not exceed 260°C
- 2. Recommended reflow temperature: 145°C-260°C
- 3. Do not put stress to the epoxy resin during high temperatures conditions

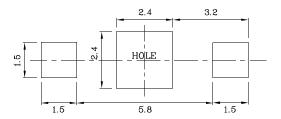




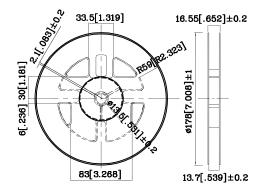
❖ The device has a single mounting surface. The device must be mounted according to the specifications.



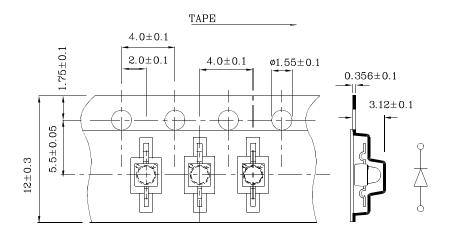
♦ Recommended Soldering Pattern (Units: mm; Tolerance: ± 0.1)



❖ Reel Dimension



❖ Tape Specification (Units:mm)



Remarks:

If special sorting is required (e.g. binning based on forward voltage, Luminous intensity / luminous flux, or wavelength), the typical accuracy of the sorting process is as follows:

- 1. Wavelength: +/-1nm
- 2. Luminous intensity / luminous flux: +/-15%
- 3. Forward Voltage: +/-0.1V

Note: Accuracy may depend on the sorting parameters.

Jan 22,2011 XDSA6477 V8 Layout: Maggie L.





PACKING & LABEL SPECIFICATIONS

