

Part Number: XZM2ACY88WT

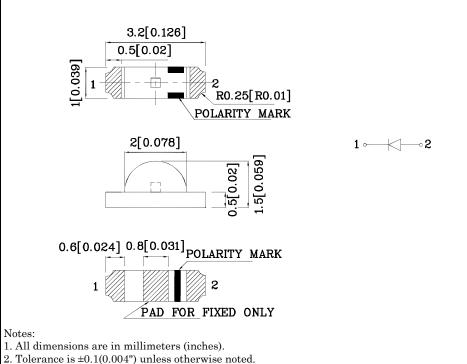
3.2x1.0mm RIGHT ANGLE SMD CHIP LED LAMP

Features

- Ideal for indication light on hand held products
- Long life and robust package
- Variety of lens types and color choices available
- Package : 2000pcs / reel
- Moisture sensitivity level : level 3
- RoHS compliant



Package Schematics



3. Specifications are subject to change without notice.

Absolute Maximum Ratings (T _A =25°C)		M2ACY (AlGaInP)	Unit	
Reverse Voltage	V_{R}	5	V	
Forward Current	\mathbf{I}_{F}	30	mA	
Forward Current (Peak) 1/10 Duty Cycle 0.1ms Pulse Width	ifs	140	mA	
Power Dissipation	PD	75	mW	
Operating Temperature	$T_{\rm A}$	$-40 \sim +85$	°C	
Storage Temperature	Tstg	-40 ~ +85	C	

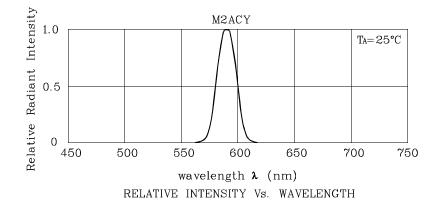
Operating Characteristics (T _A =25°C)		M2ACY (AlGaInP)	Unit	
Forward Voltage (Typ.) (I _F =20mA)	$V_{\rm F}$	2	V	
Forward Voltage (Max.) (I _F =20mA)	V_{F}	2.5	V	
Reverse Current (Max.) (V _R =5V)	I_{R}	10	uA	
Wavelength of Peak Emission (Typ.) (I _F =20mA)	λΡ	590	nm	
Wavelength of Dominant Emission (Typ.) (I _F =20mA)	λD	589	nm	
Spectral Line Full Width At Half-Maximum (Typ.) (I _F =20mA)	$ riangle\lambda$	20	nm	
Capacitance (Typ.) (V _F =0V, f=1MHz)	С	45	$_{\rm pF}$	

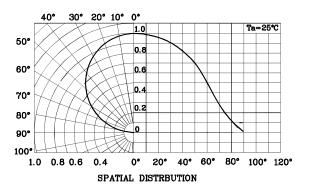
Part Number	Emitting Color	Emitting Material	Lens-color	Luminous Intensity (I _F =20mA) mcd		Wavelength nm λP	Viewing Angle 20 1/2
				min.	typ.		
XZM2ACY88WT	Yellow	AlGaInP	Water Clear	250	397	590	120°

XDSB5703 V1 Layout: Maggie L.

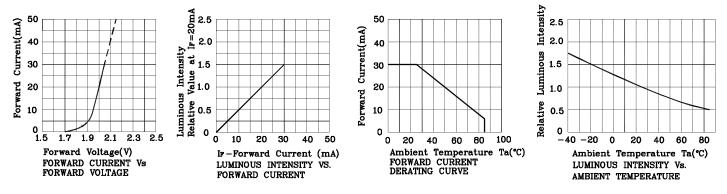


Part Number: XZM2ACY88WT 3.2x1.0mm RIGHT ANGLE SMD CHIP LED LAMP

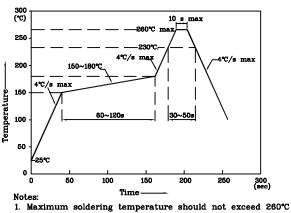




♦ M2ACY



LED is recommended for reflow soldering and soldering profile is shown below.



Reflow Soldering Profile for SMD Products (Pb-Free Components)

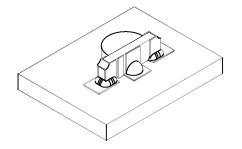
Recommended reflow temperature: 145°C-260°C
Do not put stress to the epoxy resin during

b. Do not put stress to the epoxy resin during high temperatures conditions

XDSB5703 V1 Layout: Maggie L.

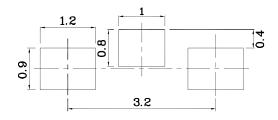


✤ The device has a single mounting surface. The device must be mounted according to the specifications.

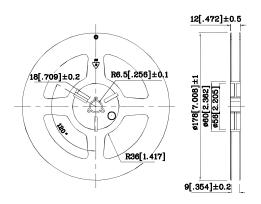


Part Number: XZM2ACY88WT 3.2x1.0mm RIGHT ANGLE SMD CHIP LED LAMP

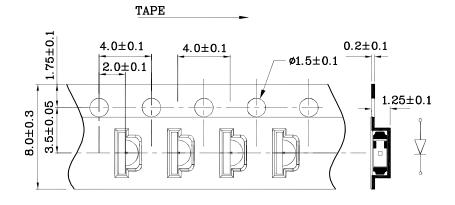
Recommended Soldering Pattern (Units : mm; Tolerance: ± 0.1)



Reel Dimension



Tape Specification (Units : mm)



Remarks:

If special sorting is required (e.g. binning based on forward voltage, Luminous intensity / luminous flux, or wavelength), the typical accuracy of the sorting process is as follows:

1. Wavelength: +/-1nm

2. Luminous intensity / luminous flux: +/-15%

3. Forward Voltage: +/-0.1V $\,$

Note: Accuracy may depend on the sorting parameters.

Mar 23,2011



PACKING & LABEL SPECIFICATIONS

